


More Precision



As a technology leader, Micro-Epsilon pursues the need to develop high precision sensors, measurement devices and systems. This need is the drive for continuous high performance in measurement technology. Behind Micro-Epsilon is a powerful group of companies that provide strategies that focus on different sensor technologies, facilitating the group's leadership in this field. As well as on sensors for displacement, distance, position, color and temperature, we also focus on surface inspection systems. Continuous development efforts, extensive know-how and a wide cooperation network enable us to develop high precision sensors. Further developing of measuring techniques and technical innovations is our basis for the creation of sensor products providing our customers with a significant added value.



Contents

Sensors for displacement, distance, length and position	
Laser triangulation displacement sensors	6 - 7
Confocal sensors for displacement and thickness	8 - 9
Gauging and distance sensors	10 - 11
Capacitive displacement sensors	12 - 13
Eddy current displacement sensors	14 - 15
Inductive displacement sensors	16 - 17
Magneto-inductive distance sensors	18 - 19
Draw-wire displacement sensors	20 - 21
2D/3D sensor systems for dimensional measurement	
Laser profile sensors	22 - 23
Optical micrometers and fiber optic sensors	24 - 25
Color sensors for surfaces and self-luminous objects	
Color sensors, color measuring system and LED Analyzers	26 - 27
IR temperature measurement	
IR temperature sensors	
Thermal imaging cameras	30 - 31
Application-specific solutions	
Special sensors and OEM sensors	32 - 33
Measuring and inspection systems	34 - 35





Application fields

Sensors and measurement devices from Micro-Epsilon are used in numerous industries. Whether it is for quality assurance, applications in maintenance, process and machine monitoring, automation or R&D - sensors make a vital contribution to the improvement of products and processes. From global major groups to medium-sized companies and engineering service providers - sensors and solutions from Micro-Epsilon ensure reliable measurement results with highest precision all over the world. From machine building and automated production lines in the food industry, to integrated OEM solutions - nearly all industries benefit from sensor technology.







Automation processes

Quality assurance of products

Production control

Process monitoring and control



OEM Integration

Finished products

Vehicles

Machines, devices and appliances

Sensors and systems for displacement, position, color and temperature



Research and development

Product and process optimization

Test bench and road test


Basic research in industry

Machine building and plant engineering

Machine monitoring

Plant controller

Care and maintenance

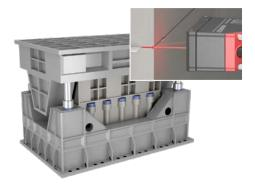




optoNCDT sensors are based on the principle of optical triangulation for non-contact displacement measurement. A sensor emits a laser beam that becomes an extremely small light spot on the target surface. This spot is projected onto a very sensitive linear detector via an imaging optics. A change in position of the laser point is imaged onto the detector and processed by a signal processor. Nearly all models operate with a high-resolution CCD or CMOS line and a digital signal processor.

Advantages

- Detection of smallest targets due to point-shaped measurement
- Large measuring ranges
- Large reference distance
- High resolution
- Excellent linearity
- High measuring rates
- Synchronization of several sensors
- Measurement of shiny metallic and rough surfaces



Monitoring the sheet metal infeed during pressing During forming in the pressing plant, the presence

During forming in the pressing plant, the presence detection and the detection of the exact sheet metal position are required. Therefore, optoNCDT sensors measure on the sheet between the dies.



Measuring scribe lines on PCB panels

Scribe lines are pressed into printed circuit boards for separation purposes. Laser sensors inspect the line depth which should be consistent in order to ensure reliable separation.



Models with small laser line

The LL series is designed for shiny metallic and rough surfaces. With a small laser line, these sensors compensate for varying reflections.



optoNCDT 1220/1320

Compact laser triangulation displacement sensor for fast and precise measurements

Measuring ranges (mm)	10 25 50 100
Linearity	\leq ± 0.1 % FSO
Repeatability	from 1 μ m
Measuring rate	1 kHz l 2 kHz



optoNCDT 1420/1420 CL1

Smart laser triangulation displacement sensor for fast and precise measurements

Measuring ranges (mm)	10 25 50 100 200 500
Linearity	\leq ± 0.08 % FSO
Repeatability	from 0.5 μ m
Measuring rate	4 kHz



optoNCDT 1610/1630

High speed PSD sensor

Measuring ranges (mm)	4 10 20 50 100
Linearity	\leq ± 0.2 % FSO
Resolution	0.005 % FSO
Frequency response	up to 100 kHz (-3 dB)



optoNCDT 1750

Universal sensor with integrated controller for industrial applications

Measuring ranges (mm)	2 10 20 50 100 200 500 750
Linearity	\leq ± 0.06 % FSO
Repeatability	from 0.1 μm
Measuring rate	7.5 kHz



optoNCDT 1750BL/2300BL/2300-2DR

Laser sensor with Blue Laser Technology for metals and organic materials

Measuring ranges (mm)	2 5 20 50 200 500 750 1000
Linearity	\leq ± 0.03 % FSO
Resolution	0.0015 % FSO
Measuring rate	10 kHz



optoNCDT 2300

Highly dynamic laser sensor in the 50 kHz class

Measuring ranges (mm)	2 5 10 20 50 100 200 300
Linearity	\leq ± 0.02 % FSO
Resolution	0.0015 % FSO
Measuring rate	49 kHz



optoNCDT 1750LL / 2300LL

Laser sensors for shiny metallic objects

Measuring ranges (mm)	2 10 20 50
Linearity	\leq ± 0.02 % FSO
Resolution	0.0015 % FSO
Measuring rate	49 kHz



optoNCDT 1710 / 2310

Long-range sensors for large distances

Measuring ranges (mm)	10 20 40 50 1000
Linearity	≤ ± 0.03 % FSO
Resolution	0.005 % FSO
Measuring rate	49 kHz



thicknessSENSOR

The sensor for non-contact thickness measurements of strip and plate material

Measuring ranges (mm)	10 25
Linearity	\pm 0.01 % FSO
Measuring rate	4 kHz
Measuring widths (mm)	200 400





Confocal chromatic principle Non-contact displacement sensors


The confocalDT measuring system consists of a controller with a white light source and a sensor. Both components are connected via long optical-fiber cable up to 50 m. Polychromatic white light is focused onto the target surface by a multilens optical system. The distance between the focal point and the sensor varies due to the chromatic aberration of the sensor lens. A certain distance is assigned to each wavelength in the controller. The reflected light is directed onto the receiving optics which detects the spectral intensity distribution. This unique measuring principle enables high precision measurements on diffuse and reflecting surfaces. With transparent objects, distance measurements as well as one-sided thickness measurements of single- and multi-layered materials can be performed.

Advantages

- Extremely high resolution
- Suitable for all surfaces
- Extremely small, constant spot size
- Compact beam path
- One-sided thickness measurement of transparent materials
- Vacuum-suitable sensor design on request



Thickness measurement of sleevesTwo synchronized sensors detect the bottom thickness of sleeves in a two-sided arrangement.



One-sided thickness measurement of transparent materials

The unique measuring principle enables one-sided thickness measurement of transparent materials and even multi-layer materials to nanometer accuracy using just one single sensor.



Measuring the thickness and roundness of bottles confocalDT 2422 is used to measure the thickness and roundness of glass bottles with two channels. Thickness calibration enables varying distances between the sensor and the bottles without influencing the measurement accuracy.



measuring rates up 6.5 kHz confocalDT 2451

Universal controller with integrated light source for measuring rates up to 10 kHz

High-speed controller with integrated or external light source for measuring rates up to 70 kHz



IFS2402

Miniature sensors (gradient index lens) for the inspection in tightest spaces

Measuring ranges

0.4 | 1.5 | 2.5 | 3.5

Available with axial or radial beam path



IFS2403

Confocal hybrid sensors with narrow gradient index lens and relay lens

Measuring ranges (mm)

0.4 | 1.5 | 4 | 10

Extended offset distances

Available with axial or radial beam path



IFS2404-2

(mm)

Confocal chromatic sensors for high precision applications in restricted spaces

Measuring ranges

0.04

Resolution (µm)

Available with axial or radial beam path



IFS2405

Standard sensors for precise distance and thickness measurements

Measuring ranges (mm)

0.3 | 1 | 3 | 10 | 28 | 30

Large offset distance and tilt angle



IFS2406

Compact confocal sensors for precise displacement and thickness measurements

Measuring ranges (mm)

2.5 | 3 | 10

Available with axial or radial beam path



IFS2407

Compact confocal sensors for precise measurements of distance, roughness and thickness

Measuring ranges (mm)

0.1 | 0.3 | 3

Small measurement spot size and large tilt angle Available with axial or radial beam path





Optoelectronic optoNCDT ILR sensors are designed for non-contact distance and displacement measurements with large measuring ranges. The 118x series is based on the phase comparison principle, where modulated laser light is permanently transmitted to the object. The receiver compares the phase shift of the transmitted signal with the received signal, enabling the distance to be precisely calculated.

Non-contact laser gauging and distance sensors

All other optoNCDT ILR sensors operate according to the time-of-flight principle. Here, a laser pulse is transmitted and the time it takes for the reflected pulse to arrive back at the sensor is precisely measured. The distance can be measured based on the speed of light and the measured time period. Depending on the application and the required measuring range, the sensors operate on diffuse reflecting surfaces or on a special reflector plate.

Advantages

- Very large measuring range
- High repeatability
- Fast response time
- Excellent price/performance ratio
- Open interfaces




Time-of-flight principle

Position measurement in stacker cranes Fast response times combined with high measurement accuracy facilitate the exact positioning of stacker cranes.



Distance measurement of overhead conveyorsThe distance between the conveyors is detected in order to efficiently control the production flow.



Measurement of coil diametersThe quantity of steel wound on and off is monitored via the detection of the coil diameter using laser gauging sensors.



optoNCDT ILR 1030/1031

Compact laser distance sensors

Measuring ranges	no reflector 0.2 - 15 m
	with reflector 0.2 - 50 m
Linearity	± 20 mm
Repeatability	< 5 mm
Response time	10 ms



optoNCDT ILR 1181/1182/1183

Precise laser distance sensors

Measuring range	0.1 - 150 m
Linearity	± 2 mm
Repeatability	< 0.5 mm
Response time	20 ms

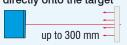


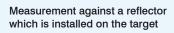
optoNCDT ILR 1191

Laser distance sensors

Measuring range	0.5 - 3000 m
Linearity	± 20 mm
Repeatability	< 20 mm
Response time	0.5 ms

Measurement is performed directly onto the target






WITIC	in is installed on the target	Reflector
	up to 3000 mm	

	ILR	1030	1031	1181	1182	1183	1191
Measuring range in	8 m	•					
	15 m	•					
gauging mode (without reflector)	50 m			•	•	•	
	300 m						•
	50 m		•				
Measuring range with reflector	150 m			•	•	•	
with remotion	3000 m						•

optoNCDT ILR sensors are particularly suitable for filling level measurement, safety applications, height measurement of lifting systems, overhead conveyors, crane systems and for positioning lifts. The optoNCDT ILR 1191 is specially designed for outdoor use and port facilities.







Capacitive displacement sensors are based on the principle of the ideal plate capacitor. The sensor acts as an electrode while the ground electrode is the target. This technique enables measurements against all conducting and semiconducting objects. Micro-Epsilon has extended the capacitive measuring principle with some innovative functions, which enable highly linear output characteristics, nanometer precise resolution and very stable measurement results. The linear characteristic of the measurement signal is obtained for measurements against electrically-conducting materials without any additional electronic linearization.


displacement and position sensors

These non-contact sensors are ideal for industrial applications in production plants, in-process quality assurance and test bench applications.

- High precision
- High speed and high resolution
- Large temperature range
- Material-independent with conducting materials
- Extreme signal stability



Capacitive sensors are also used for air gap measurement in large electric motors.



Even under harsh conditions in the test bench, capacitive sensors provide highest precision e.g. when measuring wear on a brake disk.



Non-contact, capacitive displacement sensors are used for nanometer adjustments of lenses in objectives for wafer exposures.



capaNCDT 6110

Compact single-channel system

Measuring ranges (mm)	0.05 0.2 0.5 0.8 1 2 3 5 10
Linearity	\leq ± 0.05 % FSO
Resolution	0.01 % FSO
Frequency response	up to 20 kHz (-3dB)



capaNCDT 61x0/IP

Measuring system for industrial applications

Measuring ranges (mm)	0.5 1 1.25 2 3 4 6
Linearity	\leq ± 0.1 % FSO
Resolution	0.01 % FSO
Frequency response	1 kHz (-3dB)



capaNCDT 6200

Modular multi-channel system

Measuring ranges (mm)	0.05 0.2 0.5 0.8 1 2 3 5 10
Linearity	\leq ± 0.025 % FSO
Resolution	0.0005 % FSO
Frequency response	up to 20 kHz (-3dB)



capaNCDT 6500

Modular multi-channel system

Measuring ranges (mm)	0.05 0.2 0.5 0.8 1 2 3 5 10
Linearity	\leq ± 0.025 % FSO
Resolution	0.000075 % FSO
Frequency response	8.5 kHz (-3dB)



combiSFNSOR

One-side thickness measurement of plastic films and coated metals

Target thickness	40 μ m to max. 6 mm
Working distance	2 to 10 mm
Resolution	0.0018 % FSO
Frequency response	1 kHz (-3dB)



capaNCDT MD6-22

Capacitive mobile gap measurement with high precision

Gap	max. 12 mm
Linearity	\leq ± 0.2 % FSO
Resolution	0.02 % FSO
Frequency response	100 Hz (-3dB)




Capacitive displacement sensors from Micro-Epsilon are available in different designs and versions. They differ with respect to measuring range, design and manufacturing technology. Capacitive sensors are available in a cylindrical design (with integrated cable or socket) or as flat sensors (with integrated cable). These sensors can be exchanged without recalibration; the sensor replacement can be completed rapidly. Most sensors can be used in clean rooms as well as in ultra-high vacuum.



Specific sensors for OEM applications

Micro-Epsilon sensors can be adapted to customer requirements with respect to:

- Shape & size
- Sensor material
- Cable
- Miniaturization
- Cryogenic or high temperatures
- Integrated controller with sensor for OEM design





Eddy current

Non-contact displacement and position sensors

Non-contact eddyNCDT displacement sensors are based on the eddy current principle. They enable non-contact and wear-free measurements without exerting any forces onto the measurement object. Eddy current sensors are used for electrically conductive materials. The objects may have ferromagnetic and non-ferromagnetic characteristics. Due to its immunity to e.g. oil, dirt, water and electromagnetic interference fields, this measuring principle is also ideally suitable for applications which require precise measurements in harsh industrial environments.

Extreme temperature stability

Eddy current sensors from Micro-Epsilon can be used in a large temperature range from -50 $^{\circ}$ C to +350 $^{\circ}$ C. Their large temperature range and resistance to dirt and dust enable a wide application variety in industrial environments. While conventional eddy current sensors are subject to an extreme drift in case of fluctuating temperatures in the ambient, an active temperature compensation provides eddyNCDT sensors with maximum signal stability. This is how eddy current sensors perform reliable measurements even in large temperature ranges.

- Non-contact and wear-free
- High resolution and linearity
- Stable measurement signals
- High dynamics
- Excellent temperature range and temperature stability
- For industrial applications



Example: machine monitoringEddy current sensors monitor the fluctuating thickness of yarns in textile machines.



In the automotive industry, eddy current sensors operate inside a running combustion engine under harsh test conditions.



Example: power supplyNon-contact displacement sensors monitor the blade gap, enabling low-wear and long-term operation in gas turbines.



eddyNCDT 3001

Compact eddy current sensors with integrated controller

Measuring ranges (mm)	2 4 6 8
Linearity	\leq ± 0.7 % FSO
Resolution	0.1 % FSO
Frequency response	5 kHz



eddyNCDT 3005

Miniature eddy current measuring system, ideal for integration into plant and machinery

Measuring ranges (mm)	1 2 3 6
Linearity	\leq ± 0.25 % FSO
Resolution	0.05 % FSO
Frequency response	5 kHz (-3dB)



eddyNCDT 3060/3070

A new performance class in inductive displacement measurements

Measuring ranges (mm)	0.4 0.8 1 2 3 4
Linearity	\leq ± 0.1 % FSO
Resolution	0.002 % FSO
Frequency response	20 kHz (-3dB)



eddyNCDT 3300

High precision eddy current system for industrial applications

Measuring ranges (mm)	0.4 0.8 1 2 3 4 6 8 15 22 40 80
Linearity	\leq ± 0.2 % FSO
Resolution	0.005 % FSO
Frequency response	100 kHz (-3dB)
Standard and miniature sensors	



Largest sensor range worldwide

Our long-term technology leadership in the field of eddy current sensor technology is reflected by the range of products – more than 400 sensors are available in different designs for different applications.

Customer-specific sensors

Modifications to the standard eddy current sensors are often required, particularly for small and large series. We can modify the measuring systems according to your specific requirements. e.g. changes to the cable, sensor material and design. For example, sensors with integrated electronics in an industry-grade housing or special sensor designs are often requested by systems integrators.

Subminiature sensors for confined installation space

As well as standard sensors in conventional designs, miniature sensors with the smallest possible dimensions that achieve high precision measurement results are also available. Pressure-resistant versions, screened housings, ceramic types and other special features characterize these sensors, which achieve highly accurate measurement results despite their small dimensions. Miniature sensors are employed in high-pressure applications, e.g. in combustion engines.



Smallest sensors worldwide






Inductive displacement and position sensors

Inductive displacement sensors are used extensively in applications such as automated processes, quality assurance, test rigs, hydraulics, pneumatic cylinders, and automotive engineering. The advantages of these displacement sensors are well known and highly valued, and include ruggedness, reliability under harsh conditions, high signal quality and good temperature stability. Electromagnetic induSENSOR models are based on the well-proven, inductive and eddy current principle.

As well as proven serial systems, numerous OEM systems have been developed for customerspecific measurement tasks that are used in different applications.


- More than 250 different models with measuring ranges from 1 to 630 mm
- Integrated or separate controller
- High accuracy
- Extreme stability and durability
- Different designs with plunger, tube or measuring ring
- High temperature stability



In automated production plants, inductive sensors monitor the manufacturing specifications of the process. Alternative designs enable their integration even under minimal space conditions.



To monitor the clamping position of tools, a VIP sensor is integrated into the release device and directly measures the clamping stroke of the drawbar.



In test equipment, inductive gauging sensors measure the geometry of workpieces for quality assurance purposes.



induSENSOR Series LVDT

Gauging sensor with external controller

Measuring ranges (mm)	± 1 3 5 10
Linearity	± 0.3 % FSO
Frequency response	300 Hz (-3dB)
Target	Plunger with spring



induSENSOR Series EDS

Displacement sensors with integral controller

Measuring ranges (mm)	75 100 160 200 250 300 370 400 500 630
Linearity	\pm 0.3 % FSO
Resolution	0.05 % FSO
Frequency response	150 Hz (-3dB)
Target	Measuring tube
Pressure resistance	450 bars



induSENSOR Series LVDT

Displacement sensors with external controller

Measuring ranges (mm)	± 1 3 5 10 15 25
Linearity	± 0.15 % FSO
Frequency response	300 Hz (-3dB)
Target	Plunger



induSENSOR Series LDR

Linear displacement sensors with external controller for high temperatures up to 160 °C

Measuring ranges (mm)	10 25 50
Linearity	± 0.3 % FSO
Frequency response	300 Hz (-3dB)
Target	Plunger



Miniature sensor controller for inductive sensors

The new MSC7401 controller is designed to be operated with LVDT and LDR measuring gages and displacement sensors. Due to its robust aluminum housing protected to IP67, this single-channel controller is predestined for industrial measurement tasks. A large variety of compatible, inductive displacement sensors and gages from Micro-Epsilon combined with an optimized price/performance ratio opens up numerous fields of applications in automation technology and machine building.

Micro-Epsilon also develops sensors for special requirements that are not met by standard models. Inductive sensors from the standard range can be suitably modified. A commercial implementation can already be achieved with medium-sized quantities. For special applications where high volumes are required, Micro-Epsilon develops sensors that are precisely tailored to the customer's requirements.

Ambient conditions

Depending on the location, environment, and application, different circumstances occur that require adapted sensors:

- Ambient temperature
- Pressure
- Interference fields
- Dirt, dust, and moisture
- Vibration, shock
- Seawater, IP69K





Magneto-inductive sensors measure displacement, distance or position of a defined magnetic target. The measuring range is 45 mm as standard, but can be adjusted from 20 mm to 55 mm by changing the magnet. This physical measuring principle means the output signal is linear (2 - 10 V and 4 - 20 mA) and is independent of the measuring range.

Due to this physical effect, measurements can be taken without any interference from non-ferromagnetic materials between the sensor and the target such as aluminum, plastic or ceramics. This is very useful when measuring in a closed system. The installation in non-ferromagnetic materials is also possible.

Their flexible sensor design offers a lot of possibilities. The sensor is available as a simple PCB, in a plastic housing or in housings made from stainless steel, which are resistant to chemicals, oil and dirt.

- Large measuring range
- Linear output signal
- High dynamics
- Measuring range can be adjusted via magnets
- Different shapes / Compact design



OEM integration in the damper of washing machines Magnet integrated in the damper and sensor mounted externally



Foreign body detection in medical technology MDS sensor recognizes foreign bodies in blister machines during the tablet packaging process.



Valve lift measurement in the food industry
The sealed stainless steel housings of the MDS-45-Mxx
series are ideal for the food industry.



MDS-45-M18-SA

Measuring ranges	20 - 55 mm*
Output	2 - 10 V
Linearity	$<$ \pm 3 % FSO
Resolution	0.05 % FSO
Pressure resistance	up to 400 bars (front)
Frequency response	3 kHz (-3dB)



MDS-45-M12

Measuring ranges	20 - 55 mm*	
Output	2 - 10 V	
Linearity	< ± 3 % FSO	
Resolution	0.05 % FSO	
Axial cable output or connector		
Frequency response	3 kHz (-3dB)	



MDS-45-M30-SA

Measuring ranges	20 - 55 mm*
Output	2 - 10 V / 4 - 20 mA
Linearity	< ± 3 % FSO
Resolution	0.05 % FSO
Pressure resistance	50 bars (front)
Frequency response	1 kHz (-3dB)



MDS-35-M12-HT

Measuring ranges	20 - 55 mm*
Output	$2~V~\pm~0.4~V~\dots~9.6~V~\pm~0.4~V$
Linearity	$<$ \pm 5 % FSO
Resolution	< 0.05 % FSO
Axial cable output or	connector
Frequency response	5 kHz (-3dB)
Temperature range	up to 120°C



MDS-40-MK

Measuring ranges	approx. 40 mm*
Output	different kinds
Linearity	$<\pm$ 3 $<\pm$ 5 % FSO
Resolution	0.05 % FSO
Quantity	preferred types 1 / 10 pcs freely configurable from 200 pcs.



MDS-40-LP

Measuring ranges	approx. 40 mm*
Output	square
Linearity	$<$ \pm 9 % FSO
Resolution	0.05 % FSO
Quantity	> 2,000/5,000 pieces/years

*depends on the magnet



Measuring ranges of magnets: 20 mm, 27 mm, 35 mm, 45 mm, 55 mm Power and output cables with M8x1 connector in different types














Flexible sensor design for OEM applications

Due to the flexible sensor design and the significant advantages of this physical measuring principle, various possibilities are available for adjusting the sensor to specific high volume applications. In OEM projects, the requirements of certain applications can be met at a very competitive price level.

- Improved dynamics
- Different housing shapes and materials
- Various output signals
- Special features such as pressure resistance, integrated cables, etc.







Draw-wire sensors

for displacement, position and length

The draw-wire principle enables sensors with small dimensions to measure large displacements. The wire is directly fixed on the measurement object. Draw-wire displacement sensors measure the linear movement of a component using a wire made of highly flexible stainless steel strands, which is wound onto a drum by means of a long-life spring motor. The winding drum is axially coupled with a multi-turn potentiometer, an incremental encoder, or an absolute encoder. With the draw-wire principle, a linear movement is transformed into a rotary movement and then converted into a resistance change or into countable increments.

Sensors with integrated controller already output displacement-proportional voltage or current. Different sensor designs range from easy low-cost models to extremely robust designs for industrial applications.

- High accuracy
- Large measuring ranges
- Robust and compact
- Easy installation and handling
- Compact design
- Excellent price/performance ratio



Modified OEM draw-wire sensors measure the lifting height on forklift trucks. Despite their compact construction, lifting heights of up to 30 m can be detected.



In test benches during load tests, several draw-wire sensors measure the deformation of rotor blades for wind turbines



Customer-specific draw-wire sensors as important OEM component: Draw-wire sensors monitor the height of lifting platforms on automobile production lines.



wireSENSOR

MK30/MK46/MK77/MK60/MK88/MK120

OEM miniature sensors with plastic housing

Measuring ranges (mm)	50 150 250 500 750 1000 1250 1500 2100 2300 2400 3000 3500 5000 7500
Analog outputs	Potentiometer, voltage, current
Digital output	Encoder



wireSENSOR MT

Miniature draw-wire sensors with aluminum housing

Measuring ranges (mm)	40 80 130
Analog output	Potentiometer
Smallest design	



wireSENSOR MPM/MP/MPW

Robust miniature sensors with aluminum housing

Measuring ranges (mm)	50 100 150 250 300 500 1000	
Analog output	Potentiometer	
Option with wire acceleration up to 100 g		
Option with protection class IP67		



wireSENSOR P60/P96/ P115

Industrial sensors with aluminum housing



wireSENSOR P200

Long-range industrial sensors with aluminum housing

Measuring ranges (mm)	30,000 40,000 50,000
Digital outputs	HTL, TTL, SSI, PB, CO



wireSENSOR K

OEM industrial sensors with plastic housing

Measuring ranges (mm)	2300 5000
Analog outputs	Potentiometer, voltage, current
Ideal for high volume applications	

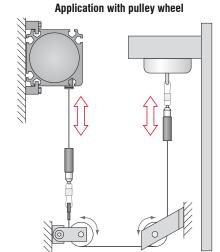
wireSENSOR mechanics

The P96, P115 and P200 series are available as mechanics for mounting with customer-specific encoders.

Compact, reliable and low cost

Different sensor series cover the complete application spectrum of draw-wire sensors. The miniature sensors are very favorably priced and suitable for the integration into restricted installation space due to their miniaturized design. Industrial sensors are extremely robust and used in applications with large measuring ranges. A clear advantage of this draw-wire measuring principle is that the measuring cable can be diverted over deflection pulleys. This property differentiates draw-wire sensors from other measuring principles which normally only measure on one axis.

The sensor housings are kept extremely compact. The well-conceived sensor design enables large measuring ranges to be realized in a space-saving manner. Since only high-quality components are used, the rugged sensors have an extremely long service life - even in continuous use under industrial conditions.








Non-contact 2D/3D profile sensors

Laser line triangulation


scanCONTROL laser line scanners use the laser triangulation principle for two-dimensional profile detection on different target surfaces.

Unlike conventional point laser sensors, a line optical system projects a laser line onto the surface of the object to be measured. The diffusely reflected light is replicated on a sensor matrix by a high quality optical system. The controller calculates the distance information (z-axis) and the position alongside the laser line (x-axis) in a two-dimensional coordinate system. In the case of moving objects or a traversing sensor, it is therefore possible to obtain 3D measurement values.

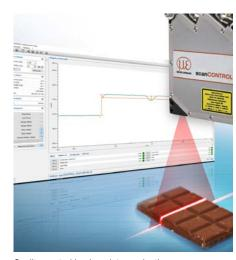
- High accuracy and profile frequency
- High performance signal processor
- Trigger and synchronization options
- Different options for integration by customer
- System solutions from a single source



Inline burr measurement on sheet edges in body manufacture



Gap and flushness measurement on bodywork parts



Quality control in chocolate production



scanCONTROL 25xx

For industrial series applications

Measuring	z-axis	up to 265 mm
ranges	x-axis	up to 143.5 mm
Resolution	x-axis	640 points/profile
Profile frequenc	У	up to 300 Hz



scanCONTROL 26xx

Perfect for automation

Measuring	z-axis	up to 265 mm
ranges	x-axis	up to 143.5 mm
Resolution	x-axis	640 points/profile
Profile frequency	,	up to 4.000 Hz



scanCONTROL 29xx

High-end automation scanner

Measuring	z-axis	up to 265 mm
ranges	x-axis	up to 143.5 mm
Resolution	x-axis	1,280 points/profile
Profile frequenc	у	up to 2,000 Hz



scanCONTROL 30xx

High-performance laser scanner

Measuring	z-axis	up to 40 mm
ranges	x-axis	up to 55.9 mm
Resolution	x-axis	2,048 points/profile
Profile frequen	CV	up to 10 000 Hz



scanCONTROL Configuration Tools

Configuration of different measuring programs by mouse click

Dynamic tracking of evaluations in the profile

Parameterizing outputs and displaying measured values

Output of measured values across a large number of interfaces

scanCONTROL 3D View

Can be used with all scanCONTROL sensors

Offline or real-time display of 3D profiles

2D export of profile sequences (png)

3D export (asc, stl) for CAD programs

Intensity per point can be displayed and exported




scanCONTROL Software integration

Ethernet GigE Vision

SDK for fast integration in C/C++ (Linux and Windows) or C# (Windows) applications

Example VIs for NI LabVIEW for integration using LLT.DLL or NI IMAQdx






Optical optoCONTROL micrometers are based on various measuring techniques. As well as the CCD camera technique using laser or LED lighting, the principle of light quantity measurement is used. Micro-Epsilon micrometers consist of a light source and a receiver or a CCD camera. The light source generates a parallel, continuous light curtain, which is lined up with the receiver. If an object interrupts the light curtain, this shadow or darkening is detected at the receiver unit. The optoCONTROL 1200 series acquires the incident quantity of light, whereas the 1202, 25x0 and 2600 series measure the exact shadow via a CCD array. In this way, dimensional quantities such as diameter, gap, position and segment can be acquired.

The optoCONTROL CLS-K fiber optic sensors are used for applications in harsh environments. Using sophisticated optical fibers near to the target object, the electronic unit can be mounted at a safe distance away. The optoCONTROL CLS-K test and measurement amplifiers are offered as infrared types enabling measurement frequencies of 4 kHz.

Advantages

- Various models for different applications
- Laser or LED light source
- Extremely compact design
- High accuracy
- High speed measurements
- Large measuring ranges
- Perfect detection of edges, gaps, positions and diameters of round objects
- Inspection and detection of position and presence



During the stamping of threaded rods, micrometers are used for quality assurance in order to determine the exact thread guidance.

Optical micrometers are used for the detection of roller gaps to ensure a constant gap height.

Synchronized micrometers detect the oscillation of tensioned steel lift cables in order to control the oscillation behavior.



optoCONTROL 1200

Compact high-speed micrometer (laser)

Measuring ranges (mm)	2 5 10 16 20 30
Linearity	\pm 40 μ m (independent)
Resolution	10 μm
Frequency response	100 kHz
Integrated controller	



optoCONTROL 1202

Compact micrometer with large measuring range (laser)

Measuring ranges (mm)	75 98
Linearity	\pm 150 μ m
Resolution	8 μm
Measuring rate	800 Hz
Integrated controller	



optoCONTROL 1220

Optical inline micrometer

Measuring range (mm)	28
Linearity	\pm 22 μ m
Resolution	typ. 2 μm
Working distance	up to 2000 mm
Integrated controller	



optoCONTROL 2500

High-resolution micrometer (laser)


Measuring range (mm)	34
Linearity	\pm 10 μ m
Resolution	1 <i>µ</i> m
Measuring rate	2.3 kHz
External controller	



optoCONTROL 2520

Compact laser micrometer (class 1M)


Measuring range (mm)	46	
Linearity	± 12 µm	
Resolution	1 μm	
Measuring rate	2.5 kHz	
Integrated controller (web interface)		



optoCONTROL 2600

High-resolution micrometer (LED)

Measuring range (mm)	40
Linearity	\pm 3 μ m
Resolution	0.1 μm
Measuring rate	2.3 kHz
External controller	



Presence monitoring in fast processes

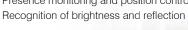
The 1200 series can solve measurement tasks as well as presence monitoring. The versatile concept with enormously high frequency response and compact design opens up numerous fields of application.

optoCONTROL CLS-K

Fiber optic sensors

Applications:

Edge detection Counting tasks Assembly control Gap recognition Scanning tasks in Ex areas Presence monitoring and position control







Color sensors, color measuring system

and LED Analyzers



The colorSENSOR series is applied in color detection applications. The sensors compare the current color of the measured object with the target colors that were set up via the sensor's Teach-In function. The new colorSENSOR CFO operates with optical fibers close to the target object reducing influences by the environment. The color sensor using highly developed fiber optics close to the target object can be placed at a safe distance. The colorSENSOR OT series enables measurements from larger distances using a fixed lens. The non-contact colorCONTROL ACS7000 color measuring system detects slightest color differences (Δ E < 0.08) with measurement frequencies of up to 2000 Hz. These sensors are applied in automation technology, medical packaging, quality control, painting, surface-labelling and printing technology tasks. The colorCONTROL MFA LED Analyzers inspect function, color and intensity of LEDs, lamps and light sources at up to 495 testing positions in parallel.


- Simple quality control
- Easy and fast commissioning
- Many sensors to suit any application
- Optical fiber close to the object to be measured
- Large distance from the object
- Non-contact color measurement
- Measurement accuracies ∆E up to 0.08
- Measurement frequencies up to 30 kHz



Detection of the color identity of attachments in automotive manufacturing.



Color and intensity tests of vehicle lights.



Color and homogeneity measurements of LED/lighting panel.



colorSENSOR CFO

Teach-in via keys

Color recognition using optical fibers close to the target object

Repeatability	$\Delta E \leq 0.3$
Software teach	1 - 254 colors can be saved

1 - 254 colors can be saved



colorSENSOR OT-3-LD

Fixed lens color sensors with True-Color detection

Measurement speed

Repeatability	ΔΕ	\leq	0.9

Color recognition from a large distance up to 900 mm



colorCONTROL MFA

Color recognition of LEDs and self-luminous objects

5 to 495 measuring points

LED tests of function, color and intensity Color inspection in HSI and RGB color spaces




Fiber optics


High precision optical fibers for adaption to colorSENSOR CFO sensors

Ambient temperature	-40 °C to 400 °C
Distances	8 - 200 mm
Detection range	0.2 - 30 mm





Inline color measurement of plastic injection-molded parts directly after demolding.



2 kHz

Color recognition from a taught reference list

Inline color gradient measurement of transparent film and acrylic glasses.



Color measurement of continuous strip coating such as aluminum, zinc and paper during production.





Non-contact
IR temperature sensors

Infrared pyrometers determine the object temperature without contact based on the infrared radiation emitted by the object according to the radiation law of Planck and Boltzmann. A detector converts the incoming infrared radiation into an electrical signal. An amplified and linearized temperature value can then be used for further processing. The use of infrared pyrometers opens up various opportunities to measure and display temperature profiles in numerous fields of applications.

Trend setting infrared sensor technology for process automation

thermoMETER IR sensors combine high accuracy with ambient temperatures of up to 250 °C without cooling. New IR sensor elements with small dimensions and high sensitivity enable outstanding sensor characteristics such as response times of 1 ms. Sophisticated temperature sensors are mainly used in research and development, maintenance and process monitoring.

- Ease of use
- Non-contact measurement
- No risk with inspections of hot and hard-to-access targets or components operating under load
- Robust, wear-free and reliable



Temperature measurement in the plastics industry Highly accurate detection of the surface temperature using infrared pyrometers



Temperature measurement in the glass industryControl of process temperatures and quality assurance in production plants.



Temperature measurement in the metals industryTemperature monitoring in the cooling processes of forged parts using the CTLaser M1



thermoMETER CS / CSmicro / CSLaser

Compact, miniature and low cost
Temperature ranges from -40 °C to 1600 °C
Robust, silicon-coated lens
Integral controller

Scalable analog output: 0-10 V / 0-5 V Ideal for OEMs, also available as two-wire

model and high-resolution version



thermoMETER CTRatioM1/M2

Glass fiber ratio thermometer

Temperature ranges from 250 °C to 3000 °C

Up to 200 °C ambient temperature without cooling Measurement depends only on the emissivity ratio

Extremely short response time of 1 ms

but not on the absolute emissivity



thermoMETER CTLaser

Extremely precise IR sensor with laser sighting Temperature ranges from -50 °C to +975 °C

Infrared sensors with up to 75:1 optical resolution from 0.9 mm measurement spot

Double laser marks the exact spot location from a spot size of 1 mm

Response time from 9 ms



thermoMETER CTLaser M1/M2/M3

For metal production with reduced wavelength: 50 $^{\circ}\text{C}$ to 2200 $^{\circ}\text{C}$

thermoMETER CTLaser M5 (525 nm)

For liquid metals: 1000 °C to 2000 °C

thermoMETER CTLaserGLASS

For glass measurement: 100 °C to 1650 °C

thermoMETER CTLaserCOMBUSTION

For measurement of flames: 200 °C to 1450 °C



thermoMETER CT

Extremely low cost and high accuracy

Temperature ranges from -50 $^{\circ}\text{C}$ to +975 $^{\circ}\text{C}$

One of the smallest infrared sensors worldwide with 22:1 optical resolution

Up to 180 °C ambient temperature without cooling

thermoMETER CTP7 / CTP3

For thin plastic films from 0 °C to 500 °C



thermoMETER CTM1/M2/M3

For metal processing
Temperature ranges from 50 °C to 2200 °C

thermoMETER CThot

For difficult ambient conditions up to 250 °C ambient temperature without cooling

thermoMETER CTM-3XL

For laser welding processes from 100 $^{\circ}\text{C}$ to 1800 $^{\circ}\text{C}$



thermoMETER CT Video/CS Video

Infrared temperature sensors with crosshair laser sighting and video output

Temperature ranges from 50 °C to 2200 °C

Parallel use of video module and crosshair laser sighting for measuring field adjustment

Measurements on hot metals, ceramics and composite materials

Automatic snapshot feature for process monitoring and corresponding documentation



thermoMETER TIM 8

Intelligent spotfinder pyrometer

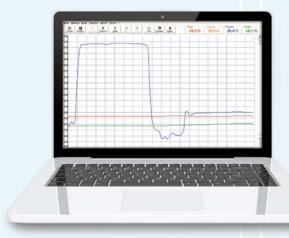
Temperature ranges from -20 °C to 900 °C

Robust and compact system with motorized focus

Excellent optical resolution

Autonomous operation with automatic spotfinder and direct analog output

For temperature measurements in machine building and automation.



License-free evaluation software

Sensors with digital interfaces include the licensefree compactCONNECT software for easy parameter set up, analysis and documentation purposes of measured temperature values.





USB thermal imagers

thermolMAGER infrared cameras

Powered from a single USB cable, the system is truly plug-and-play. Data is streamed in real time from the camera to the software via USB interface. This process and analysis tool, provided with every camera, enables the user to capture, record and monitor real time thermal process images up to 128 Hz. The software stores the data in a file, which enables playback at user-defined speeds, e.g. in slow motion or frame-by-frame. Thermal images can be viewed either online with the camera connected, or offline at a later time without camera. In addition, the software can be used as a runtime application where the user is able to program and configure a custom environment (e.g. multiple monitoring windows, alarms, hot spot localization, line profiling etc.). Advanced interface concepts enable the integration into networks and automated systems.


Advantages

- Ease of use
- Non-contact measurement without influencing the target object
- Enables inspection of hot, fast moving or hard-to-access objects in hazardous environments
- Fast recognition of weak points in power distribution systems, machines and production processes
- Compact design
- Software Developer Kit incl. examples such as C, C++, C#

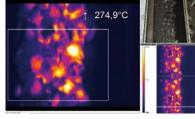
Applications




Temperature monitoring in hot rolling processes




Razor-sharp infrared pictures and videos for process optimization



Monitoring a coal conveyor belt



Exact temperature measurement on moving glass surfaces due to line scan feature



Thermal image shots of preforms in PET bottle production



Temperature monitoring for building thermography



thermolMAGER TIM 160

via USB 2.0 interface

Temperature ranges: -20 °C to 900 °C (special model 1500 °C) Excellent thermal sensitivity (NETD) of 0.08 K Exchangeable lenses 6°/23°/48°/72° FOV Real-time thermography with 120 Hz frame rate

Extremely lightweight (195 g) and robust (IP67) Extremely compact dimensions 45x45x62 mm Analog input and output, trigger interface



thermolMAGER TIM 200/230

BI-SPECTRAL technology

Temperature ranges:

-20 °C to 900 °C (special model 1500 °C)

Excellent thermal sensitivity (NETD) of 0.08 K Exchangeable lenses 6°/23°/48°/72° FOV

Real-time thermography with 128 Hz frame rate

Time synchronous, real-time image recording (VIS) with 32 Hz (640 x 480 pixels)



thermolMAGER TIM QVGA/QVGA-HD

Detector with 382 x 288 pixels

Temperature ranges:

-20 °C to 900 °C (special model 1500 °C)

Excellent thermal sensitivity (NETD) of up to 0.04 K

Exchangeable lenses & industrial accessories

Image recording in real time at 80 Hz

Analog input and output, trigger interface



thermoIMAGER TIM 640 VGA

Thermography in VGA resolution 640 x 480 pixels

Temperature ranges:

-20 °C to +900 °C (special model 1500 °C)

Excellent thermal sensitivity (NETD) of 0.075 K

Radiometric video recording with 32 Hz

Analog input and output, trigger interface



thermolMAGER TIM QVGA-G7/VGA-G7

Thermal imaging camera with line scan feature for the glass industry

Frame rate up to 125 Hz

Excellent thermal sensitivity (NETD) of 0.13 K

Robust against ambient temperatures up to 70 °C without requiring additional cooling, up to 315 °C with cooling jacket



thermoIMAGER TIM M1/TIM M05

Thermal imaging camera for hot metal surfaces Temperature ranges:

450 °C to 1800 °C /900 °C to 2450 °C

Excellent thermal sensitivity (NETD) of $<1~\mbox{K}$

Optical resolution: 764 x 480 pixels

Spectral range 0.92 to 1.1 μ m / 500 to 540 nm



thermolMAGER TIM 40

Compact OEM thermal imaging camera Optical resolution: 382 x 288 pixels

Temperature ranges: -20 °C to +900 °C

Frame rate up to 80 Hz

Excellent optical resolution with distanceto-spot-size-ratio up to 390:1

Lenses with 18°, 29°, 53°, 80° FOV



thermolMAGER Microscope lens

Thermal imager with microscope lens

Temperature ranges:

-20 °C to 100 °C/0 °C to 250 °C/150 °C to 900 °C

Excellent thermal sensitivity (NETD): 90 mK or 120 mK

Optical resolution: 382x288 or 640x480 pixels

Smallest spot size: 42 µm / 28 µm Spectral range: 7.5 to 13µm



thermolMAGER NetPCQ

Embedded, industrial PC solution with passive cooling for thermolMAGER applications

Supports all thermolMAGER TIM models Integrated watchdog feature






Innovative sensor solutions for specific applications

As well as standard sensors based on various measuring principles, Micro-Epsilon has developed numerous sensor solutions for special applications, which go beyond pure displacement and position measurement.

These application-specific sensors have been developed and optimized for special measurement tasks according to customers' specifications, incorporating the company's expertise gained from more than 45 years designing, developing and applying sensor systems. High performance and reliability at cost-effective OEM conditions are the main focus of Micro-Epsilon developments.



Inline yarn thickness measurement



Load detection in washing machines



Non-contact, inline thickness measurement of plastic films



DZ140

Sensors for rotational speed measurement of turbochargers for vehicle and test cell use

Optimized for modern, thin blades made from aluminum or titanium

Speed range from 200 to 400,000 rpm

Wide operating temperature range

Large distance between sensor & blade

No rotor modification required



idiamCONTROL

Non-contact inspection of extruder bores

Non-contact and wear-free measurement for all metals without additional calibration

Exact, non-destructive inspection



SGS Spindle Growth System

Sensor system developed for measuring the thermal extension of milling spindles

Measuring range 500 μ m

Resolution 0.5 μm

High temperature range



capaNCDT DTV

Measuring the Disc Thickness Variation of brake discs

Multi-channel controller for multi-track thickness measurements

High dynamics up to 20 kHz

Robust sensor design for long-life operation

Comprehensive software package for ease of use and real-time evaluation of measured results

Analog interfaces, Ethernet, EtherCAT



Rotational speed measurement of turbochargers



Measuring the thermal extension of spindles



Inspection of inner diameter in extruder bores




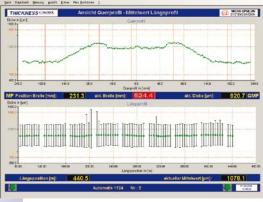


Measuring and inspection systems

System solutions from Micro-Epsilon are measuring systems that go beyond pure sensor systems. Sensors, software and the mechanical system are blended together to form one integrated overall system, which is used for process monitoring and quality assurance in production lines. The sensor and software modules used originate from the Micro-Epsilon group, enabling optimum and efficient component matching.

Micro-Epsilon turnkey measuring systems are integrated into existing or newly designed production lines to execute fully automated quality control applications such as thickness measurement, surface inspection and parts classification.





For each measurement task there is a suitable measurement concept. As well as laser sensors, micrometers, eddy current and capacitive sensors, image processing solutions and special combined sensors are also used. Signal processing and output can be arranged to suit the application requirements. The measuring systems communicate with existing environments over various interfaces and can therefore also be integrated retrospectively into existing production lines.



C-frame for metal thickness measurement

For high speed measurements Laser point or innovative laser line All alloys without calibration



Powerful C-frames for harsh environments

Various measuring ranges
Proven protection and cleaning concepts
Several C-frames with only one IPC



O-frame systems for the metal industry

Most modern thickness profile measurement Without isotopes and X-rays

Reliable measurement independent from strip movement, tilt, surface type and alloys



Systems for the preparation area in the rubber and tire production

Profilometer

Color code

Length measurement



Final finishing systems in the rubber and tire production

Tire geometry

Tire marking

Tire identity



Systems for plastics inspection

C-frames for thickness measurement of flat film

O-frame systems for profile thickness measurement

Reverse-frame systems for the profile measurement of blown films



surfaceCONTROL

3D inspection of mat surfaces

Detection and evaluation of 3D surface data within a few seconds



reflectCONTROL Automotive

Fully automatic surface inspection of painted car bodies

Recognition of defects, inclusions, craters etc.



reflectCONTROL Sensor

Inspection of shiny surfaces

Defect detection and 3D shape measurement



MICRO-EPSILON Headquarters
Koenigbacher Str. 15 · 94496 Ortenburg / Germany
Tel. +49 (0) 8542 / 168-0 · Fax +49 (0) 8542 / 168-90
info@micro-epsilon.com

www.micro-epsilon.com